ZANEEN_®

-

LED40 SURFACE

D72006-

base number	Color	Finish
	Temperature	Options

1. To build a product code in our configurator select the specify button on the base model # product page

2. To build a manual product code on this datasheet choose from the options listed below in blue font and add the suffix to the base model #

GENERAL

Series: Woodlin
Subseries: LED40
Brand: Tunto
Division: Design
Mounting Type: Surface
Mounting Location: Ceiling
Subcategory: Sconce
PHYSICAL
Shape: Rectangle
Length (mm): 700
Length (in): 27 1/16
Width (mm): 40
Width (in): 1 ⁹ / ₁₆
Height (mm): 40
Height (in): $1\frac{9}{16}$
Light Distribution: Direct
Diffuser: Opal
Fixture Finish: WAL / ASH / OAK / BLK / WHI
Fixture Material: Wood
ELECTRICAL

.

Lamp Type: LED
Input Wattage (W): 16
Total Output Wattage (W): 12.6
Dimming: Tri-Mode (Non-Dimming and Phase Dimming (120Vac only) and 0-10V Dimming)
Driver Included: Yes
Driver Location: Remote
Driver Type: Constant Current - Universal
Driver Class: Class 2
Housing: ENCP3
Input Voltage (V): 120 - 277
Constant Current (MA): 700

LED

Color Temperature (°K): 2700 / 3000 / 4000

Max. Delivered Lumen (lm): 960

CRI: >93 CRI Lamp Life (hrs): 50000

OPTICAL

RATINGS AND CERTIFICATIONS

Certified By: Certified for North American Standards	
IP rating: IP20	

PROJECT

TROJECT			
TYPE			
SPECIFIER			
QUANTITY			
DATE			



700mm 27 %16"

40mm 1 %16"



Zaneen Group Inc. © 2024, T 1800-388-3382, F 416-247-9319, www.zaneen.com

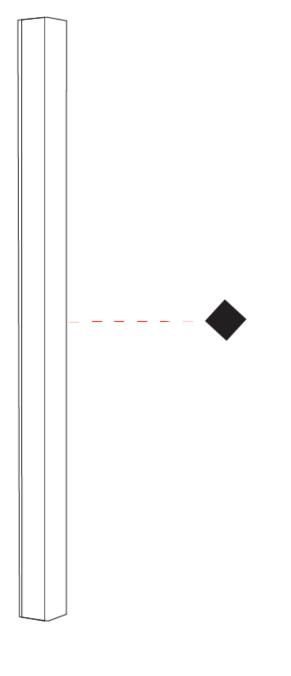
Available for International specifications by adding 'INT' at the end of the existing Model #. For assistance on 'custom' specifications, contact zteam@zaneen.com.



LED40 SURFACE

D72006-

PROJECT	
ТҮРЕ	
SPECIFIER	
QUANTITY	
DATE	



Zaneen Group Inc. © 2024, T 1800-388-3382, F 416-247-9319, www.zaneen.com

Available for International specifications by adding 'INT' at the end of the existing Model #. For assistance on 'custom' specifications, contact zteam@zaneen.com.

June 24, 2024, 6:37 am

-

LED60 SURFACE

D72015-

base number	Color	Finish
	Temperature	Options

1.To build a product code in our configurator select the specify button on the base model # product page

2. To build a manual product code on this datasheet choose from the options listed below in blue font and add the suffix to the base model #

GENERAL

CENERAL	
Series: Woodlin	
Subseries: LED60	
Brand: Tunto	
Division: Design	
Mounting Type: Surface	
Mounting Location: Ceiling	
Subcategory: Sconce	
PHYSICAL	
Shape: Rectangle	
Length (mm): 700	
Length (in): 27 ⁹ / ₁₆	
Width (mm): 60	
Width (in): 2 ³ / ₈	
Height (mm): 60	
Height (in): 2 ³ / ₈	
Light Distribution: Direct	
Diffuser: Opal	
Fixture Finish: WAL / ASH / OAK / BLK / WHI	
Fixture Material: Wood	

ELECTRICAL

Lamp Type: LED
Input Wattage (W): 30
Total Output Wattage (W): 25.3
Dimming: Tri-Mode (Non-Dimming and Phase Dimming (120Vac only) and 0-10V Dimming)
Driver Included: Yes
Driver Location: Remote
Driver Type: Constant Current - Universal
Driver Class: Class 2
Housing: ENCP1
Input Voltage (V): 120 - 277
Constant Current (MA): 700

LED

Color Temperature (°K): 2700 / 3000 / 4000

Max. Delivered Lumen (lm): 2180

CRI: >93 CRI Lamp Life (hrs): 50000

OPTICAL

RATINGS AND CERTIFICATIONS

Certified By: Certified for North American Standards	
IP rating: IP20	

PROJECT

PROJECT		
TYPE		
SPECIFIER		
QUANTITY		
DATE		



700mm 27 %16"

60mm 2 3/8"



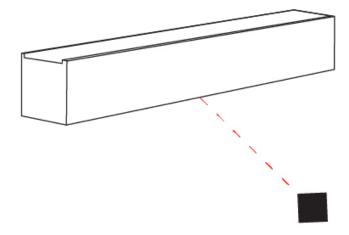


LED60 SURFACE

D72015-

PROJECT

PROJECT			
ТҮРЕ			
SPECIFIER			
QUANTITY			
DATE			



-

LED60 SURFACE

D72017-

base number	Color	Finish
	Temperature	Options

1.To build a product code in our configurator select the specify button on the base model # product page

2. To build a manual product code on this datasheet choose from the options listed below in blue font and add the suffix to the base model #

GENERAL

Series: Woodlin
Subseries: LED60
Brand: Tunto
Division: Design
Mounting Type: Surface
Mounting Location: Wall
Subcategory: Sconce
PHYSICAL
Shape: Rectangle
Length (mm): 700
Length (in): 27 $\frac{9}{16}$
Width (mm): 60
Width (in): 2 ³ / ₈
Height (mm): 60
Height (in): 2 ¾
Light Distribution: Indirect
Diffuser: Opal
Fixture Finish: WAL / ASH / OAK / BLK / WHI
Fixture Material: Wood

ELECTRICAL

Lamp Type: LED
Input Wattage (W): 28
Total Output Wattage (W): 24
Dimming: Tri-Mode (Non-Dimming and Phase Dimming (120Vac only) and 0-10V Dimming)
Driver Included: Yes
Driver Location: Remote
Driver Type: Constant Current - Universal
Driver Class: Class 2
Housing: ENCP1
Input Voltage (V): 120 - 277
Constant Current (MA): 700

LED

Color Temperature (°K): 2700 / 3000 / 4000

Max. Delivered Lumen (lm): 2180

CRI: >93 CRI Lamp Life (hrs): 50000

OPTICAL

RATINGS AND CERTIFICATIONS

Certified By: Certified for North American Standards	
IP rating: IP20	

PROJECT

PROJECT			
TYPE			
SPECIFIER			
QUANTITY			
DATE			



700mm 27 %16"

60mm 2 3/8"



Available for International specifications by adding 'INT' at the end of the existing Model #. For assistance on 'custom' specifications, contact zteam@zaneen.com. In a constant effort to supply the best product, we reserve the right to change specifications or materials without notice. The most recent specification sheets are found at zaneen.com Page 5/12

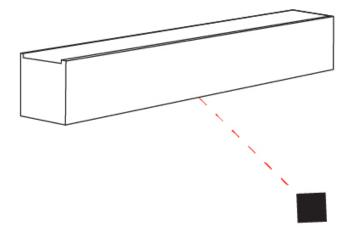


LED60 SURFACE

D72017-

PROJECT

PROJECT			
ТҮРЕ			
SPECIFIER			
QUANTITY			
DATE			



Zaneen Group Inc. © 2024, T 1800-388-3382, F 416-247-9319, www.zaneen.com



-

LED40 SURFACE

D72019-

base number	Color	Finish
	Temperature	Options

1.To build a product code in our configurator select the specify button on the base model # product page

2. To build a manual product code on this datasheet choose from the options listed below in blue font and add the suffix to the base model #

GENERAL

Series: Woodlin
Subseries: LED40
Brand: Tunto
Division: Design
Mounting Type: Surface
Mounting Location: Wall
Subcategory: Sconce
PHYSICAL
Shape: Rectangle
Length (mm): 700
Length (in): 27 ⁹ / ₁₆
Width (mm): 40
Width (in): 1 ⁹ / ₁₆
Height (mm): 40
Height (in): $1\frac{9}{16}$
Light Distribution: Indirect
Diffuser: Opal
Fixture Finish: WAL / ASH / OAK / BLK / WHI
Fixture Material: Wood

ELECTRICAL

Lamp Type: LED
Input Wattage (W): 16
Total Output Wattage (W): 12.6
Dimming: Tri-Mode (Non-Dimming and Phase Dimming (120Vac only) and 0-10V Dimming)
Driver Included: Yes
Driver Location: Remote
Driver Type: Constant Current - Universal
Driver Class: Class 2
Housing: ENCP3
Input Voltage (V): 120 - 277
Constant Current (MA): 700

LED

Color Temperature (°K): 2700 / 3000 / 4000

Max. Delivered Lumen (lm): 960

CRI: >93 CRI

Lamp Life (hrs): 50000

OPTICAL

RATINGS AND CERTIFICATIONS

Certified By: Certified for North American Standards	
IP rating: IP20	

PROJECT

PROJECT		
ТҮРЕ		
SPECIFIER		
QUANTITY		
DATE		



700mm 27 %16"

40mm 1 %16"



Zaneen Group Inc. © 2024, T 1800-388-3382, F 416-247-9319, www.zaneen.com

Available for International specifications by adding 'INT' at the end of the existing Model #. For assistance on 'custom' specifications, contact zteam@zaneen.com. In a constant effort to supply the best product, we reserve the right to change specifications or materials without notice. The most recent specification sheets are found at zaneen.com

June 24, 2024, 6:37 am

Page 7/12



LED40 SURFACE

D72019-

PROJECT			
TYPE			
SPECIFIER			
QUANTITY			
DATE			

 \square

ZANEEN_®

-

LED120 SURFACE

D73029-

base number	Color	Finish
	Temperature	Options

1. To build a product code in our configurator select the specify button on the base model # product page

2. To build a manual product code on this datasheet choose from the options listed below in blue font and add the suffix to the base model #

GENERAL

Series: Woodlin
Subseries: LED120
Brand: Tunto
Division: Design
Mounting Type: Surface
Mounting Location: Wall
Subcategory: Sconce
PHYSICAL
Shape: Rectangle
Length (mm): 700
Length (in): 27 ⁹ / ₁₆
Width (mm): 40
Width (in): 1 ⁹ / ₁₆
Height (mm): 120
Height (in): $4\frac{3}{4}$
Extension (mm): 40
Extension (in): $1^{9}/_{16}$
Light Distribution: Direct / Indirect
Diffuser: Opal
Fixture Finish: WAL / ASH / OAK / BLK / WHI
Fixture Material: Wood
ELECTRICAL
Lamp Type: LED
Input Wattage (W): 31

Lamp Type: LED	
Input Wattage (W): 31	
Total Output Wattage (W): 25.3	
Dimming: Tri-Mode (Non-Dimming and Phase Dimming (120Vac onl and 0-10V Dimming)	y)
Driver Included: Yes	
Driver Location: Remote	
Driver Type: Constant Current - Universal	
Driver Class: Class 2	
Housing: ENCP3	
Input Voltage (V): 120 - 277	
Constant Current (MA): 700	_

LED

Color Temperature (°K): 2700 / 3000 / 4000

Max. Delivered Lumen (lm): 1500
CRI: >93 CRI
Lamp Life (hrs): 50000

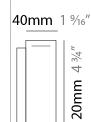
OPTICAL

RATINGS AND CERTIFICATIONS

Certified By: Certified for North American Standards	
IP rating: IP20	

PROJECT			
TYPE			
SPECIFIER			
QUANTITY			
DATE			





700mm 27 %16"



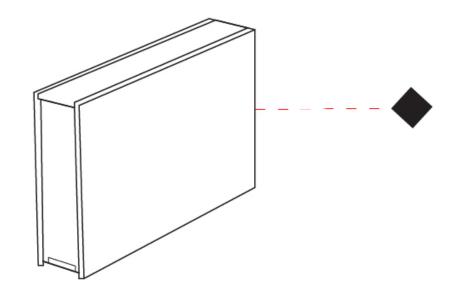


LED120 SURFACE

D73029-

PROJECT

PROJECT			
ТҮРЕ			
SPECIFIER			
QUANTITY			
DATE			



Zaneen Group Inc. © 2024, T 1800-388-3382, F 416-247-9319, www.zaneen.com

Available for International specifications by adding 'INT' at the end of the existing Model #. For assistance on 'custom' specifications, contact zteam@zaneen.com. In a constant effort to supply the best product, we reserve the right to change specifications or materials without notice. The most recent specification sheets are found at zaneen.com

 \square



WOODLIN COLOR FINISH CHART

PROJECT

PROJECT			
TYPE			
SPECIFIER			
QUANTITY			
DATE			

Fixture Finish



Black - BLK

White - WHI

Digital: Not all screens are calibrated the same, and therefore, colors will appear differently between screens. Physical: When texture is involved, there will be variations in color, character and tone within a product series and between product families.

Wood is a living, organic material. Hence, the patterns and hues can very, and can change as the material ages. We are not responsible for any natural material transformation and development.

Available for International specifications by adding 'INT' at the end of the existing Model #. For assistance on 'custom' specifications, contact zteam@zaneen.com. In a constant effort to supply the best product, we reserve the right to change specifications or materials without notice. The most recent specification sheets are found at zaneen.com Page 11/12



WOODLIN

LEGEND

PROJECT

TYPE

SPECIFIER

QUANTITY DATE

special LED (upon request) RGB, RGBW, tunable, gold+, meat+, art+, fashion+ 1 floor-mounted Y pivotable \circledast 1 0 wall and ceiling: recessed and surface mounted rotating warm dim / natural dimming LED Œ illuminate tilted Î ceiling-mounted and wall-mounted rechargeable battery powered Ø Ţ wall-mounted color of suspension cable fixture with natural vivid LED (upon request) -> 111 \mathbb{Y} omni-directional light distribution 1 CRI length of suspension cable color rendering index Λ direct light distribution Δ reflector degree selection °K color temperature direct/indirect light distribution s s LM) super spot lumen (luminous flux) Å LM indirect light distribution lens efficacy (lumens per watt) asymmetric light distribution Q UGR Unified Glare Rating (UGR) range from 5-40 lens pack 0 ÷ marine grade (AISI 316 stainless steel) Ă aura light distribution shine ring 9 round wall or ceiling cut-out lacksquareintegrated shine ring with diffuser 1 walk on 5 square wall or ceiling cut-out Ö free individual colors 01-29 . drive on individual colors: 00 (free of charge), 01-25 (extra d Ċ DSC the supplied jig specifies the cutout dimensions Dark Sky Compliance charge) Americans with Disabilities Act (less than 4" off the wall located between 27"-84" from floor) (++) M minimum distance (meters) lamp - object luminaire part to be colored (F1) Ġ • Î lamp protected against explosion recessed depth luminaire part to be colored (F2) blown glass using traditional methods by master € ceiling thickness in mm luminaire part to be colored (F3) A glass blower T ceiling thickness selection luminaire part to be colored (F4) 1) acoustic material dimmable DP (phase), DV (0-10V), DD (dali), DS (step-dim) luminaire part to be colored (F5) protection class I, protection insulation included or excluded LED driver/transformer/ control gear color of 3-circuit adaptor protection class II, protection insulation \odot У indirect diffuser 1 separately switchable ETL Certified to UL and CSA Standards

IP RATING

IP20	protected against ingress of solid bodies greater than 12.5mm (finger)
IP33	protected against ingress of solid bodies greater than 2.5mm protected against sprays of water up to 60 degrees from the vertical (rain)
IP40	protected against ingress of solid bodies greater than 1mm (wire) no protection against the ingress of moisture
IP43	protected against ingress of solid bodies greater than 1mm (wire) protected against sprays of water up to 60 degrees from the vertical (rain)
IP44	protected against ingress of solid bodies greater than 1mm (wire) protected against water splashed from all directions
IP54	protected against limited ingress of dust (wet rooms/covered outdoor areas) protected against water splashed from all directions
IP65	protected against ingress of dust protected against jets of water
IP66	protected against ingress of dust protected against powerful jets of water or heavy seas
IP67	protected against ingress of dust protected against immersion of water between 15cm - 1m for 30 minutes
IP68	protected against ingress of dust

IK RATING

6

SP

(Z)

КО1	protected against 0.14 joules impact (equivalent to 0.25kg mass dropped from 56mm above the surface)
IK02	protected against 0.2 joules impact (equivalent to 0.25kg mass dropped from 80mm above the surface)
КОЗ	protected against 0.35 joules impact (equivalent to 0.25kg mass dropped from 140mm above the surface)
КО4	protected against 0.5 joules impact (equivalent to 0.25kg mass dropped from 200mm above the surface)
КО5	protected against 0.7 joules impact (equivalent to 0.25kg mass dropped from 280mm above the surface)
КОб	protected against 1 joules impact (equivalent to 0.25kg mass dropped from 400mm above the surface)
IK07	protected against 2 joules impact (equivalent to 0.5kg mass dropped from 400mm above the surface)
КОВ	protected against 5 joules impact (equivalent to 1.7kg mass dropped from 300mm above the surface)
1609	protected against 10 joules impact (equivalent to 5.0kg mass dropped from 200mm above the surface)
IK10	protected against 20 joules impact (equivalent to 5.0kg mass dropped from 400mm above the surface)

UL Certified to UL and CSA Standards

CSA Certified to UL and CSA Standards

Certified for North American Standards

Available for International specifications by adding 'INT' at the end of the existing Model #. For assistance on 'custom' specifications, contact zteam@zaneen.com.

In a constant effort to supply the best product, we reserve the right to change specifications or materials without notice. The most recent specification sheets are found at zaneen.com